

You cannot feel the thrill or it is weaker than the last time it was checked.

Dialysis Professional

"Ready, Set, Go" The Steps to Catheter Freedom Week 1: Graft Healing & Readiness Check





Pulse: A slight beating that feels like a heartbeat. Fingers placed lightly on the graft move slightly.



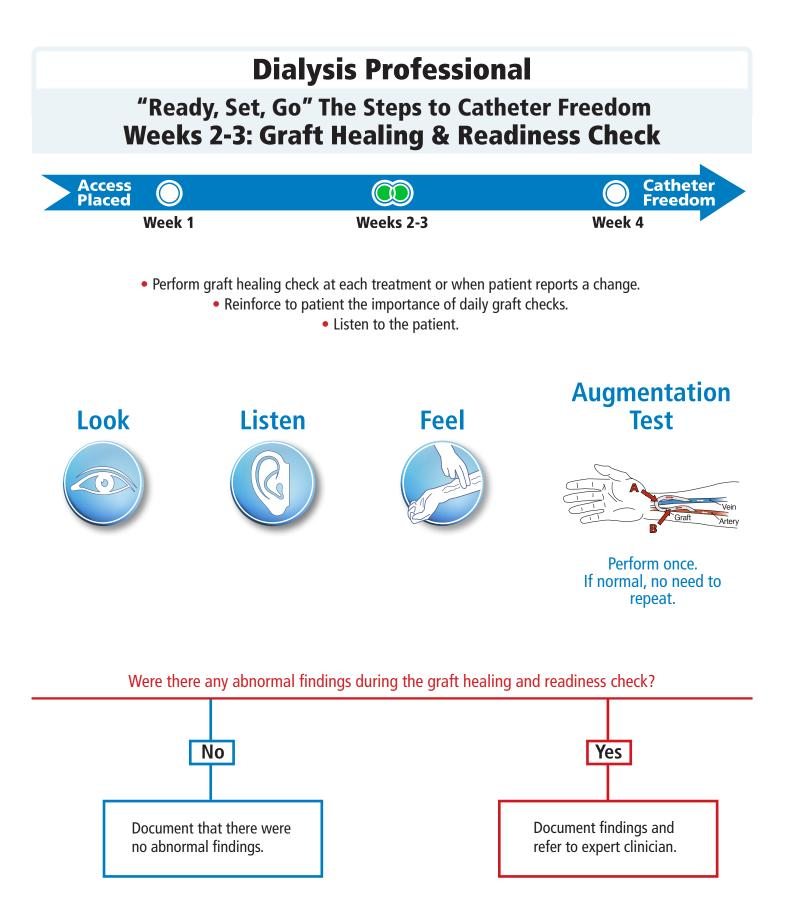
Pulsatile: The beat is stronger than a normal pulse. Fingers placed lightly on the graft rise and fall with each beat.

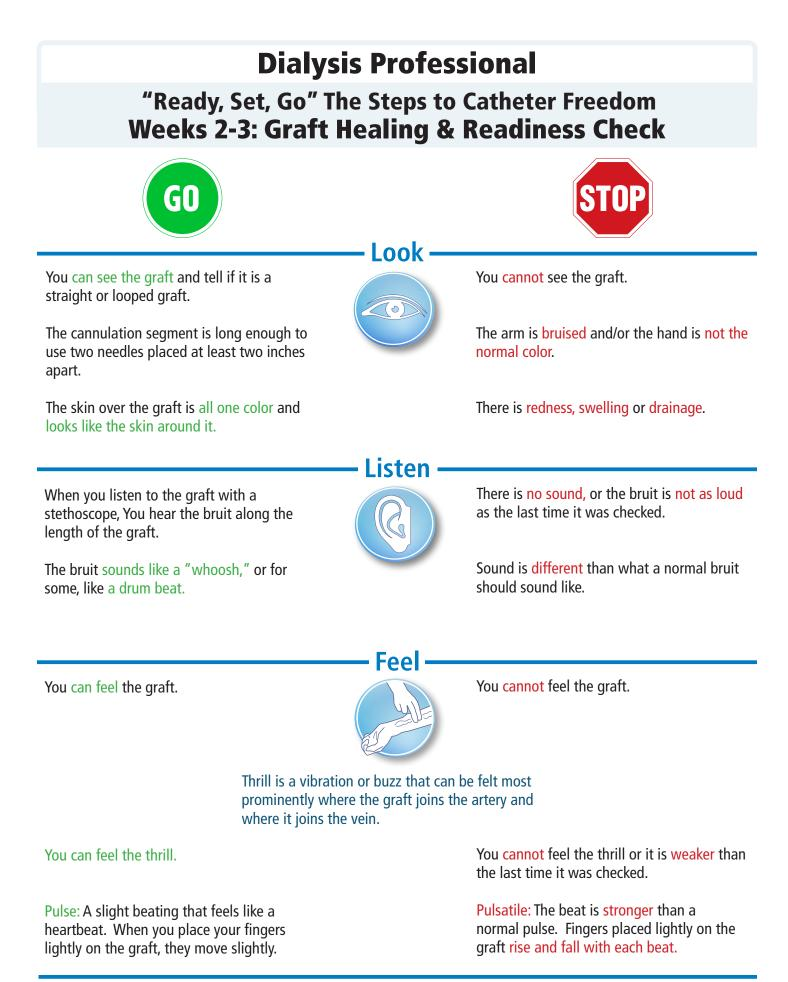


www.esrdncc.org

This publication was developed under Contract Number HHSM-500-2013-NW002C, titled "End Stage Renal Disease National Coordinating Center (ESRD NCC)," sponsored by the Centers for Medicare & Medicaid Services (CMS), Department of Health and Human Services. The contents presented do not necessarily reflect CMS policy.







Dialysis Professional

"Ready, Set, Go" The Steps to Catheter Freedom Weeks 2-3: Graft Healing & Readiness Check





Augmentation Test

If normal at week 2 or 3, it does not need to be repeated.

Curved Graft

The arrows show you where to place your fingers. Place your fingers at point A on the graft, feel the pulse, and press down until no blood is flowing through the graft. Keep your finger on the graft, place your other finger at point B to feel the pulse near the connection of the graft to the artery.

Straight Graft

Place your fingers on the out-going venous part of the graft, feel the pulse, and press down until no blood is flowing through the graft. Keep your finger on the venous part of the graft and feel for the pulse near the arterial connection to the graft.

Pulse is "strong and bounding" and may cause your finger to rise and fall with each beat.

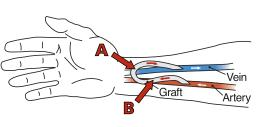
Pulse does not become more forceful or "strong and bounding."

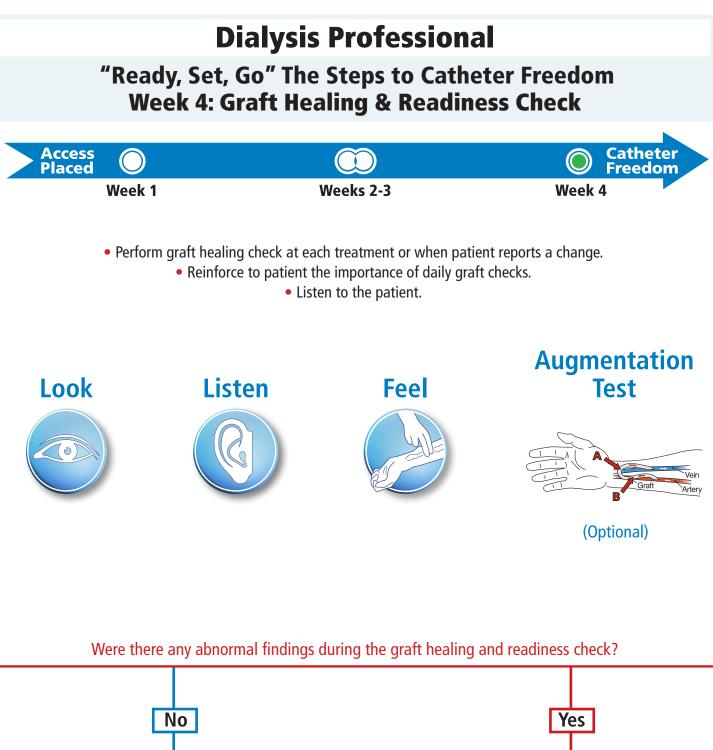


www.esrdncc.org

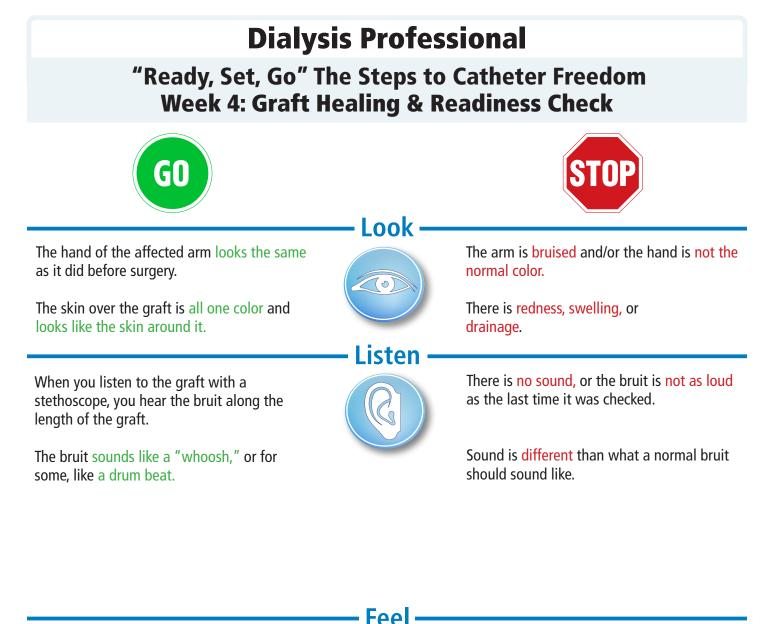
This publication was developed under Contract Number HHSM-500-2013-NW002C, titled "End Stage Renal Disease National Coordinating Center (ESRD NCC)," sponsored by the Centers for Medicare & Medicaid Services (CMS), Department of Health and Human Services. The contents presented do not necessarily reflect CMS policy.













Thrill is a vibration or buzz that can be felt most prominently where the graft joins the artery and where it joins the vein.

You can feel the thrill.

Pulse: A slight beating that feels like a heartbeat. When you place your fingers lightly on the graft, they move slightly.

You cannot feel the thrill or it is weaker than the last time it was checked.

Pulsatile: The beat is stronger than a normal pulse. Fingers placed lightly on the graft rise and fall with each beat.



Dialysis Professional

"Ready, Set, Go" The Steps to Catheter Freedom Week 4: Graft Healing & Readiness Check

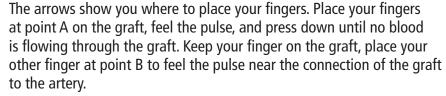




Augmentation Test

Optional

Curved Graft



Straight Graft

Place your fingers on the out-going venous part of the graft, feel the pulse, and press down until no blood is flowing through the graft. Keep your finger on the venous part of the graft and feel for the pulse near the arterial connection to the graft.

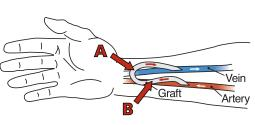
Pulse is "strong and bounding" and may cause your finger to rise and fall with each beat. Pulse does not become more forceful or "strong and bounding."



www.esrdncc.org

This publication was developed under Contract Number HHSM-500-2013-NW002C, titled "End Stage Renal Disease National Coordinating Center (ESRD NCC)," sponsored by the Centers for Medicare & Medicaid Services (CMS), Department of Health and Human Services. The contents presented do not necessarily reflect CMS policy.

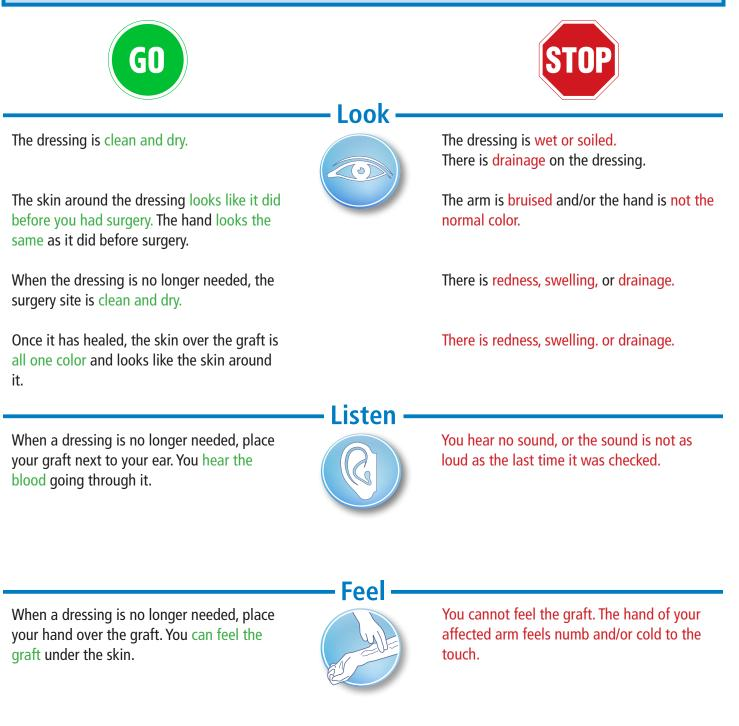




"Ready, Set, Go" The Steps to Catheter Freedom Week 1: New Graft Daily Check



"Ready, Set, Go" The Steps to Catheter Freedom Week 1: New Graft Daily Check



"Ready, Set, Go" The Steps to Catheter Freedom Week 1: New Graft Daily Check



Thrill: A vibration or buzz that can be felt best where the graft is joined to the artery.

The thrill will grow fainter along the length of the graft.

Pulse is a slight beating that feels like a heartbeat. When you place your fingers lightly on the graft, they move slightly. You cannot feel the thrill or it is weaker than it was the last time you checked it.

The beat is stronger than a normal pulse. Fingers placed lightly on the graft rise and fall with each beat.

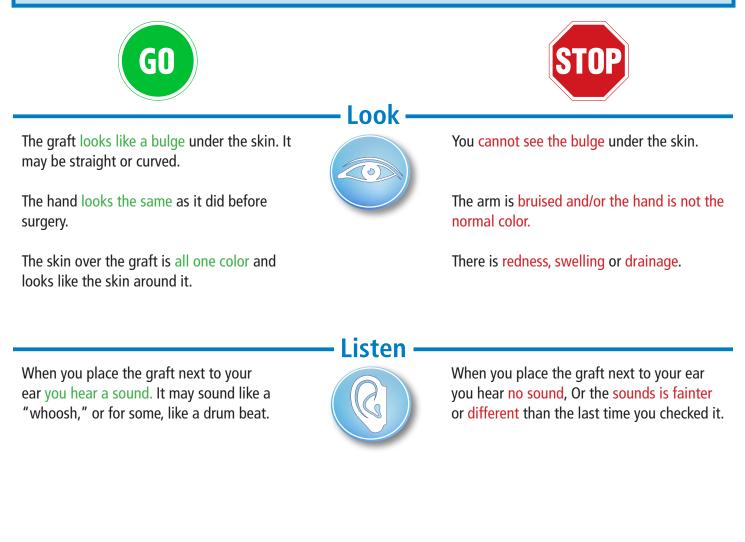
Ask a member of your Dialysis Care Team to complete the form below. Did any of the results of your daily graft check fall under the "STOP" column? If so, call the contact listed below and share your results to find out what to do next.



"Ready, Set, Go" The Steps to Catheter Freedom Weeks 2-3: New Graft Daily Check



"Ready, Set, Go" The Steps to Catheter Freedom Weeks 2-3: New Graft Daily Check



You can feel the graft.



You cannot feel the graft.

"Ready, Set, Go" The Steps to Catheter Freedom Weeks 2-3: New Graft Daily Check



The thrill will grow fainter along the length of the graft.

Pulse is a slight beating that feels like a heartbeat. When you place your fingers lightly on the graft, they move slightly.

You cannot feel the thrill or it is weaker than it was the last time you checked it.

The beat is stronger than a normal pulse. Fingers placed lightly on the access rise and fall with each beat.

Ask a member of your Dialysis Care Team to complete the form below. Did any of the results of your daily graft check fall under the "STOP" column? If so, call the contact listed below and share your results to find out what to do next.



"Ready, Set, Go" The Steps to Catheter Freedom Week 4: New Graft Daily Check





Pulse is a slight beating like a heartbeat. Fingers placed lightly on the graft move slightly. The beat is stronger than a normal pulse. Fingers placed lightly on the graft rise and fall with each beat.



"Ready, Set, Go" The Steps to Catheter Freedom Week 4: New Graft Daily Check





Ask a member of your Dialysis Care Team to complete the form below. Did any of the results of your daily graft check fall under the "STOP" column? If so, call the contact listed below and share your results to find out what to do next.

